

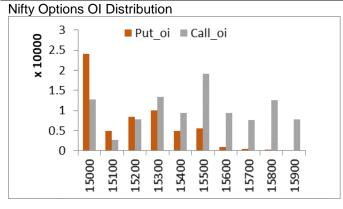
# **Daily Derivative Report**

28<sup>TH</sup> MAY 2021

Nifty Futures View					
Nifty Active Futures	15387				
Nifty Active Futures OI	9869025				
Change in OI	2562975				
Premium / Discount	15.00				
Inference	Long Build Up				

Volatility						
India VIX Index	19.91					
Nifty ATM Call IV	14.87					
Nifty ATM Put IV	17.52					
PCR Index Options	1.38					
PCR F&O Total	0.96					

Bank Nifty Future View						
BankNifty Active Futures	35309.00					
BankNifty Active Futures OI	17,17,225					
Change in OI	1243840					
Premium / Discount	15.00					
Inference	Long Build Up					



## **HIGHLIGHTS:**

Nifty futures closed at 15387 on a positive note with 35.08% increase in open interest indicating Long Build Up.

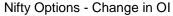
Nifty Futures closed at a premium of 15 points compared to previous day discount of 8 points.

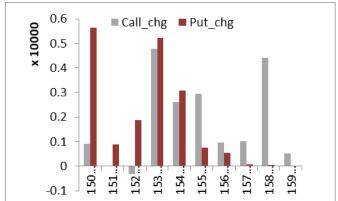
BankNifty closed at 35309 on a positive note with 44.10 % increase in open interest indicating Long Build Up.

BankNifty Futures closed at a premium of 15 points compared to the previous day discount of 56 points.

FII's were **Buyers** in **Index Futures** to the tune of **2637** crores and were **Buyers** in **Index Options** to the tune of **4357** crores, **Sellers** in the Stock Futures to the tune of **280 crores**. **Net Buyers** in derivative segment to the tune of **7815** crores.

India VIX index is at 19.91 v/s 20.87.Nifty ATM call option IV is currently 14.87 whereas Nifty ATM put option IV is quoting at 17.52





Index options PCR is at 1.38 v/s 1.55 & F&O Total PCR is at 0.96.

Among stock futures Long Build up are PNB, MPHASIS, TECHM & ACC may remain strong in coming session.

Stock which witnessed Short Build up are **BEL, CHOLAFIN**, **BPCL** & **ADANIENT may** remain weak in coming session.

Nifty Put options OI distribution shows that 14500 has highest OI concentration followed by 15000 & 14700 which may act as support for current expiry.

Nifty Call strike 16000 followed by 15500 witnessed significant OI concentration and may act as resistance for current expiry.

## **SECURITIES IN BANPERIOD:**

## Stock Futures - Long Build

Symbol	Fut Price	% Chg	Open Interest	% Chg
PNB	42.55	7.31%	296560000.00	123.29%
MPHASIS	1983.10	3.33%	375050.00	74.06%
TECHM	1026.90	1.21%	10338600.00	54.97%
ACC	2014.05	1.52%	2204500.00	50.63%

### Stock Futures - Short Build Up

Symbol	Fut Price	% Chg	Open Interest	% Chg
BEL	149.00	-0.96%	38634600.00	88.63%
CHOLAFIN	539.35	-1.19%	11063750.00	74.47%
BPCL	470.70	-0.75%	44681400.00	52.53%
ADANIENT	1329.35	-0.17%	18984000.00	49.88%



## Nifty 50 Open Interest (OI) Dashboard

HIGHEST OPEN INTEREST IN NIFTY 50 - STOCKS CE & PE						
NIFTY 50	CE STRIKE	CE OI	СМР	PE Strike	PE OI	
ADANIPORTS	800	1495000	751.75	700	550000	
ASIANPAINT	3000	186000	2965	2800	132600	
AXISBANK	750	1255200	749.7	700	1118400	
BAJAJ-AUTO	4300	56500	4260	4000	27750	
BAJAJFINSV	13000	50750	11907	11000	30625	
BAJFINANCE	5800	353375	5682	5000	121875	
BHARTIARTL	550	4285065	520.5	500	2806116	
BPCL	500	4860000	469.9	450	1355400	
BRITANNIA	3500	173000	3424.45	3400	149400	
CIPLA	1000	550550	943.7	900	312650	
COALINDIA	160	5342400	145	140	2276400	
DIVISLAB	4200	75200	4100	3800	62000	
DRREDDY	5800	95875	5277	5000	304875	
EICHERMOT	2800	167650	2610.8	2500	85750	
TATACONSUM	700	364500	650	600	434700	
GRASIM	1500	309225	1426.2	1300	133950	
HCLTECH	950	999600	943	900	780500	
HDFC	2600	905100	2494.95	2400	338100	
HDFCBANK	1500	1305700	1483.8	1400	678700	
HDFCLIFE	700	1034000	666	650	1193500	
HEROMOTOCO	3100	380700	3001	2900	177900	
HINDALCO	400	2128500	386.85	350	739600	
HINDUNILVR	2400	345900	2341	2300	378900	
ICICIBANK	650	2165625	653.55	600	1340625	
INDUSINDBK	1000	873000	1010.1	1000	835200	

HIGHE	ST OPEN INTE	REST IN NIF	TY 50 – STC	OCKS CE & P	<u>E</u>
NIFTY 50	CE STRIKE	CE OI	СМР	PE Strike	PE OI
INFY	1400	1804200	1408.9	1360	928200
IOC	120	5284500	110.35	105	2509000
ITC	220	16627200	211.2	200	8396800
JSWSTEEL	800	919350	682.3	680	1601100
KOTAKBANK	1800	907200	1777	1700	435200
LT	1500	593400	1483	1400	285775
M&M	900	277200	826	800	192500
MARUTI	7000	158200	6968	6500	78900
NESTLEIND	18000	4600	17800	15500	4300
NTPC	120	4394700	109.8	100	2074800
ONGC	120	6036800	111.85	110	2217600
POWERGRID	250	1080000	229	210	920000
RELIANCE	2000	3053750	1990	1900	1019000
SBILIFE	1000	230250	985	1000	75000
SBIN	400	5283000	426.8	400	4281000
SHREECEM	28500	1200	28100	27000	350
SUNPHARMA	700	1394400	700.5	700	841400
TATAMOTORS	320	6537900	319	300	2556450
TATASTEEL	1200	2766750	1101.9	1100	1431400
TCS	3200	309000	3198	3000	244800
TECHM	1040	276000	1027.05	900	159000
TITAN	1600	280500	1600	1400	127500
ULTRACEMCO	7000	37800	6700.55	6500	10900
UPL	900	603200	822	750	384800
WIPRO	550	1403200	537.4	500	772800

## Participant wise Change in Open Interest for Today.

	INDEX I	FUTURE	STOCK FUTURE		INDEX CALLS		INDEX PUTS	
	LONG	SHORT	LONG	SHORT	LONG	SHORT	LONG	SHORT
FII	-2634	-42780	-49930	-15773	-213620	-157806	-218379	-137065
DII	-1725	0	-12393	-17367	0	0	-1435	0
PRO	-18504	-10573	-30792	-53903	-159158	-263310	-149655	-238492
CLIENT	-30402	88	-29381	-35453	-712390	-664052	-751822	-745734
TOTAL	-53265	-53265	-122496	-122496	-1085168	-1085168	-1121291	-1121291



#### Disclosures:

The following Disclosures are being made in compliance with the SEBI Research Analyst Regulations 2014 (herein after referred to as the Regulations).

- 1. Axis Securities Ltd. (ASL) is a SEBI Registered Research Analyst having registration no. INH000000297. ASL, the Research Entity (RE) as defined in the Regulations, is engaged in the business of providing Stock broking services, Depository participant services & distribution of various financial products. ASL is a subsidiary company of Axis Bank Ltd. Axis Bank Ltd. is a listed public company and one of India's largest private sector bank and has its various subsidiaries engaged in businesses of Asset management, NBFC, Merchant Banking, Trusteeship, Venture Capital, Stock Broking, the details in respect of which are available on www.axisbank.com.
- 2. ASL is registered with the Securities & Exchange Board of India (SEBI) for its stock broking & Depository participant business activities and with the Association of Mutual Funds of India (AMFI) for distribution of financial products and also registered with IRDA as a corporate agent for insurance business activity.
- 3. ASL has no material adverse disciplinary history as on the date of publication of this report.
- 4. I/We, authors (Research team) and the name/s subscribed to this report, hereby certify that all of the views expressed in this research report accurately reflect my/our views about the subject issuer(s) or securities. I/We (Research Analyst) also certify that no part of my/our compensation was, is, or will be directly or indirectly related to the specific recommendation(s) or view(s) in this report. I/we or my/our relative or ASL or its Associate does not have any financial interest in the subject company. Also I/we or my/our relative or ASL or its Associates may have beneficial ownership of 1% or more in the subject company at the end of the month immediately preceding the date of publication of the Research Report. Since associates of ASL are engaged in various financial service businesses, they might have financial interests or beneficial ownership in various companies including the subject company/companies mentioned in this report. I/we or my/our relative or ASL or its associate does not have any material conflict of interest. I/we have not served as director / officer, etc. in the subject company in the last 12-month period.

#### Research Team

Sr. No	Name	Designation	E-mail
1	1 Rajesh Palviya Technical & Derivative Analyst - (Head) ra		rajesh.palviya@axissecurities.in
2	Rahil Vora	Derivative Analyst	rahil.vora@axissecurities.in
3	Hemang.Gor	Derivative Analyst	hemang.gor@axissecurities.in

- 5. ASL or its Associates has not received any compensation from the subject company in the past twelve months. I/We or ASL or its Associate has not been engaged in market making activity for the subject company.
- 6. In the last 12-month period ending on the last day of the month immediately preceding the date of publication of this research report, ASL or any of its associates may have:
  - i. Received compensation for investment banking, merchant banking or stock broking services or for any other services from the subject company of this research report and / or;
  - ii. Managed or co-managed public offering of the securities from the subject company of this research report and / or;
  - iii. Received compensation for products or services other than investment banking, merchant banking or stock broking services from the subject company of this research report;

ASL or any of its associates have not received compensation or other benefits from the subject company of this research report or any other third-party in connection with this report.

#### **Term& Conditions:**

This report has been prepared by ASL and is meant for sole use by the recipient and not for circulation. The report and information contained herein is strictly confidential and may not be altered in any way, transmitted to, copied or distributed, in part or in whole, to any other person or to the media or reproduced in any form, without prior written consent of ASL. The report is based on the facts, figures and information that are considered true, correct, reliable and accurate. The intent of this report is not recommendatory in nature. The information is obtained from publicly available media or other sources believed to be reliable. Such information has not been independently verified and no guaranty, representation of warranty, express or implied, is made as to its accuracy, completeness or correctness. All such information and opinions are subject to change without notice. The report is prepared solely for informational purpose and does not constitute an offer document or solicitation of offer to buy or sell or subscribe for securities or other financial instruments for the clients. Though disseminated to all the customers simultaneously, not all customers may receive this report at the same time. ASL will not treat recipients as customers by virtue of their receiving this report.







### Disclaimer:

Nothing in this report constitutes investment, legal, accounting and tax advice or a representation that any investment or strategy is suitable or appropriate to the recipient's specific circumstances. The securities and strategies discussed and opinions expressed, if any, in this report may not be suitable for all investors, who must make their own investment decisions, based on their own investment objectives, financial positions and needs of specific recipient.

This report may not be taken in substitution for the exercise of independent judgment by any recipient. Each recipient of this report should make such investigations as it deems necessary to arrive at an independent evaluation of an investment in the securities of companies referred to in this report (including the merits and risks involved), and should consult its own advisors to determine the merits and risks of such an investment. Certain transactions, including those involving futures, options and other derivatives as well as non-investment grade securities involve substantial risk and are not suitable for all investors. ASL, its directors, analysts or employees do not take any responsibility, financial or otherwise, of the losses or the damages sustained due to the investments made or any action taken on basis of this report, including but not restricted to, fluctuation in the prices of shares and bonds, changes in the currency rates, diminution in the NAVs, reduction in the dividend or income, etc. Past performance is not necessarily a guide to future performance. Investors are advised to see Risk Disclosure Document to understand the risks associated before investing in the securities markets. Actual results may differ materially from those set forth in projections. Forward-looking statements are not predictions and may be subject to change without notice.

ASL and its affiliated companies, their directors and employees may; (a) from time to time, have long or short position(s) in, and buy or sell the securities of the company(ies) mentioned herein or (b) be engaged in any other transaction involving such securities or earn brokerage or other compensation or act as a market maker in the financial instruments of the company(ies) discussed herein or act as an advisor or investment banker, lender/borrower to such company(ies) or may have any other potential conflict of interests with respect to any recommendation and other related information and opinions. Each of these entities functions as a separate, distinct and independent of each other. The recipient should take this into account before interpreting this document.

ASL and / or its affiliates do and seek to do business including investment banking with companies covered in its research reports. As a result, the recipients of this report should be aware that ASL may have a potential conflict of interest that may affect the objectivity of this report. Compensation of Research Analysts is not based on any specific merchant banking, investment banking or brokerage service transactions. ASL may have issued other reports that are inconsistent with and reach different conclusion from the information presented in this report.

Neither this report nor any copy of it may be taken or transmitted into the United State (to U.S. Persons), Canada, or Japan or distributed, directly or indirectly, in the United States or Canada or distributed or redistributed in Japan or to any resident thereof. If this report is inadvertently sent or has reached any individual in such country, especially, USA, the same may be ignored and brought to the attention of the sender. This report is not directed or intended for distribution to, or use by, any person or entity who is a citizen or resident of or located in any locality, state, country or other jurisdiction, where such distribution, publication, availability or use would be contrary to law, regulation or which would subject ASL to any registration or licensing requirement within such jurisdiction. The securities described herein may or may not be eligible for sale in all jurisdictions or to certain category of investors.

The Disclosures of Interest Statement incorporated in this document is provided solely to enhance the transparency and should not be treated as endorsement of the views expressed in the report. The Company reserves the right to make modifications and alternations to this document as may be required from time to time without any prior notice. The views expressed are those of the analyst(s) and the Company may or may not subscribe to all the views expressed therein.

## Copyright in this document vests with Axis Securities Limited.

Axis Securities Limited, SEBI Single Reg. No.- NSE, BSE & MSEI – INZ000161633, ARN No. 64610, CDSL-IN-DP-CDSL-693-2013, SEBI-Research Analyst Reg. No. INH 000000297, SEBI Portfolio Manager Reg. No.- INP000000654, Main/Dealing off.- Unit No. 2, Phoenix Market City, 15, LBS Road, Near Kamani Junction, Kurla (west), Mumbai-400070, Tel No. – 022 40508080 / 022 61480808, Reg. off.- Axis House, 8th Floor, Wadia International Centre, PandurangBudhkar Marg, Worli, Mumbai – 400 025.Compliance Officer: AnandShaha, E-Mail ID: compliance.officer@axisdirect.in,Tel No: 022-42671582.